Vote More

Annie Zheng

Sally Hu

Yuzheng Zhang

Introduction

❑ Vote is important

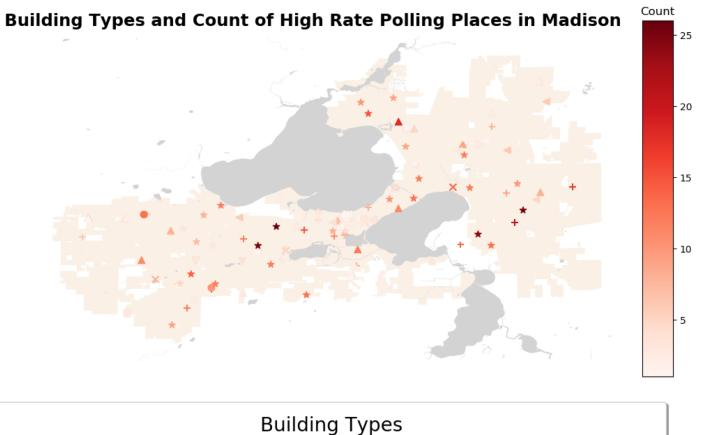
□ Encourage more voting



Building Type Distribution in Madison

Building Type Count Statistics

One more Polling Place

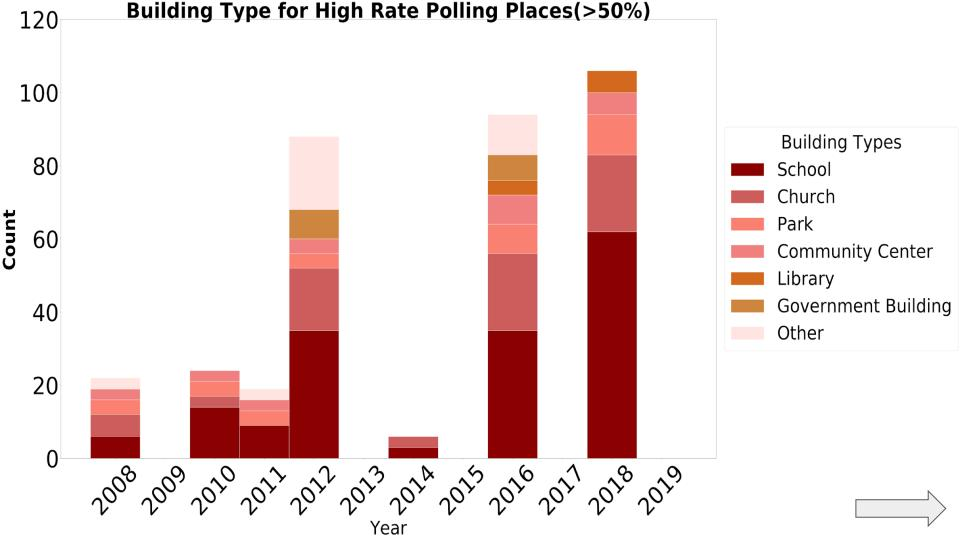


- + Church
- Clinic
- Community Center

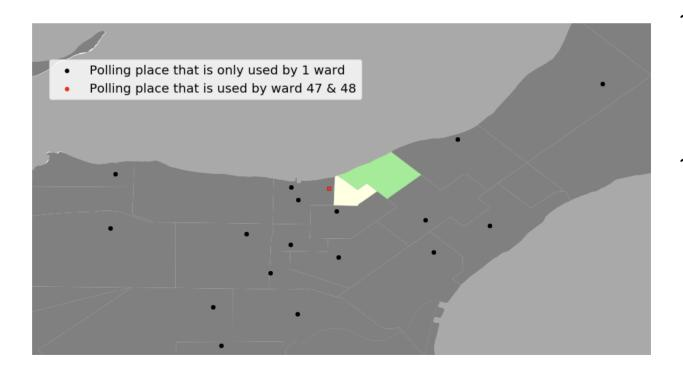
- × Garden
 - Government Bld
 - Hotel

*

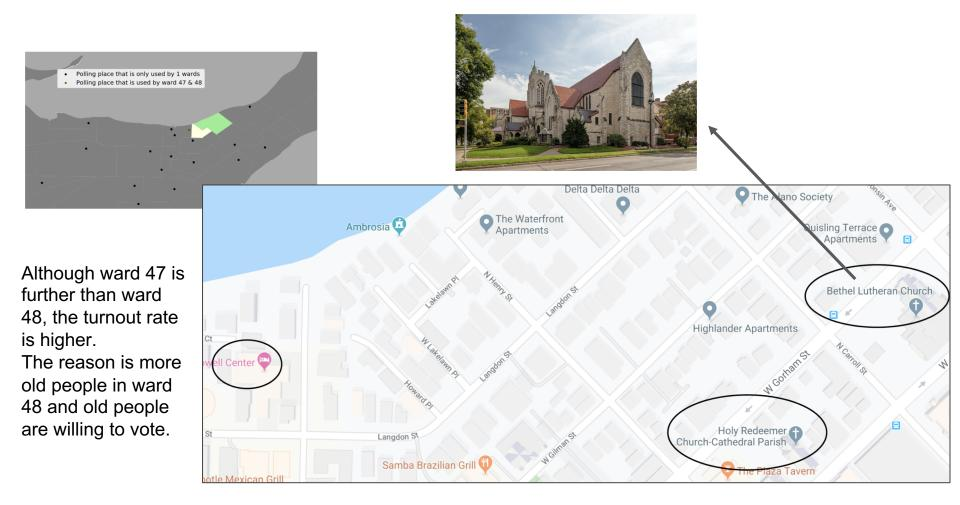
- Library 🔹 🔻 Play Center
- Market \star School



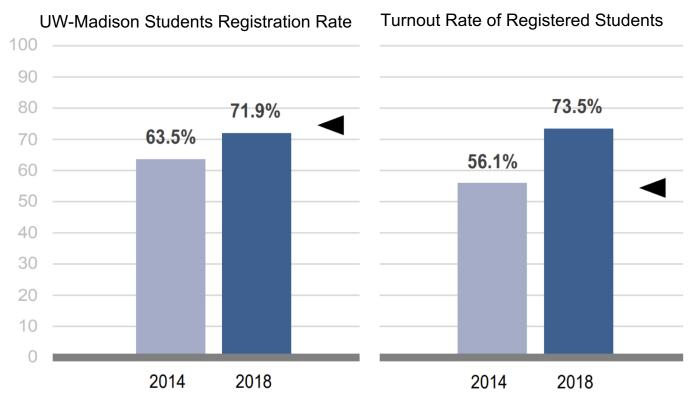
Ward 47 and ward 48 have relative low turnout rates, which are less than 70% in 3 successive presidential elections(2008,2012,2016).



- 1. Multiple wards (larger area) with only one polling place
- 1. Polling place is outside the wards area



Advertisement and Education



*The data above is from "Student Voting Rates for University of Wisconsin-Madison" by NSLVE

Advertisement and Education

 The partnership between the Madison City Clerk's Office, Associated Students of Madison, the Morgridge Center for Public Service and a number of other campus units ensured that thousands of UW–Madison students were educated and engaged during the 2018 elections. The efforts, which won a 2019 Community-University Partnership Award.

 UW-Madison's voting awareness efforts will continue in the presidential election year of 2020 under the leadership of the Badgers Vote Coalition, the successor group to the Big Ten Voting Challenge Committee.



ELECTIONS IN 2020 There are no remaining elections in 2019. The next elections are:

BE PREPARED TO VOTE. HERE'S WHAT YOU NEED TO KNOW.



Advice

Keep up the good work!

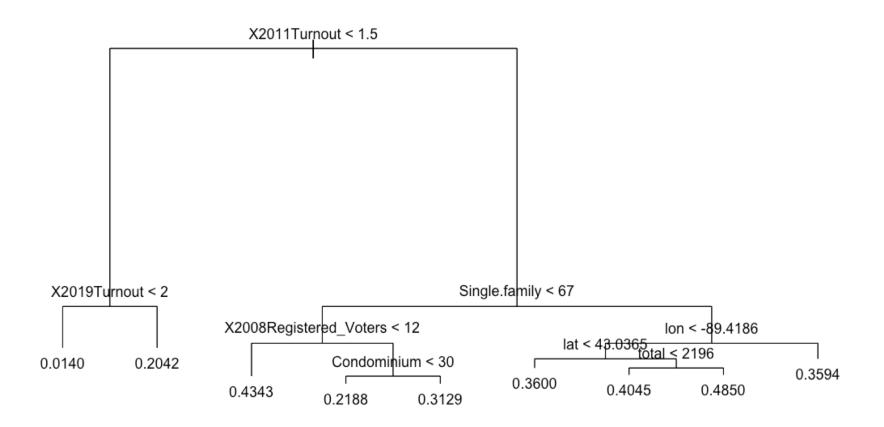




Some Factors that affect turnout rate







Deterministic Variables

 \Box Single Family > 67

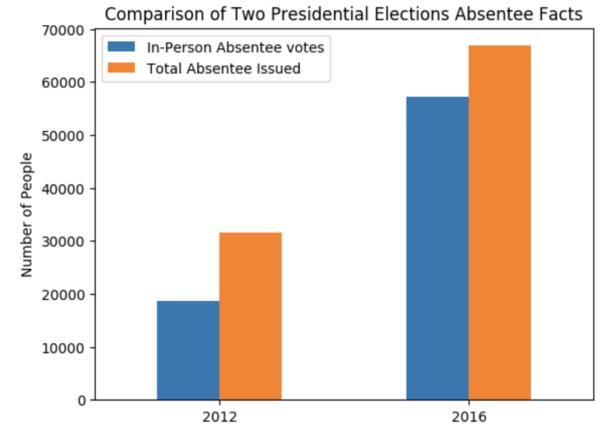
Lon and Lat

□ Total > 2196

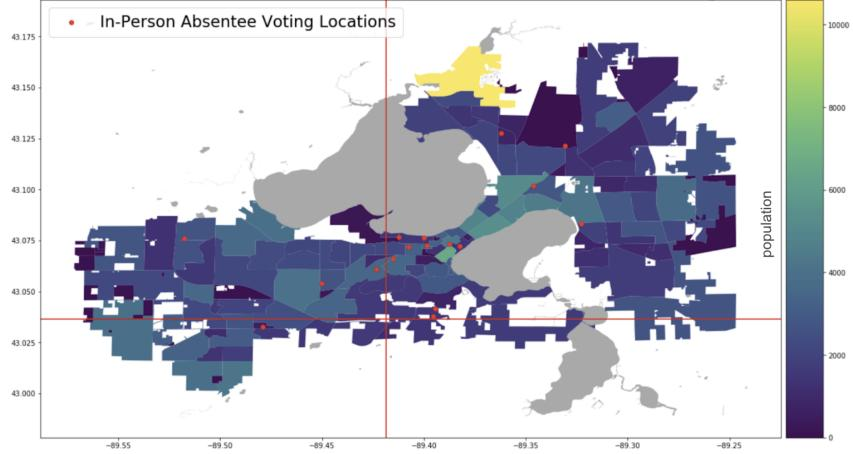
Absentee

2016 presidential election is the first time absentee ballots will be cast at sites other than Downtown. The absentee voting locations expand to twelve new sites.



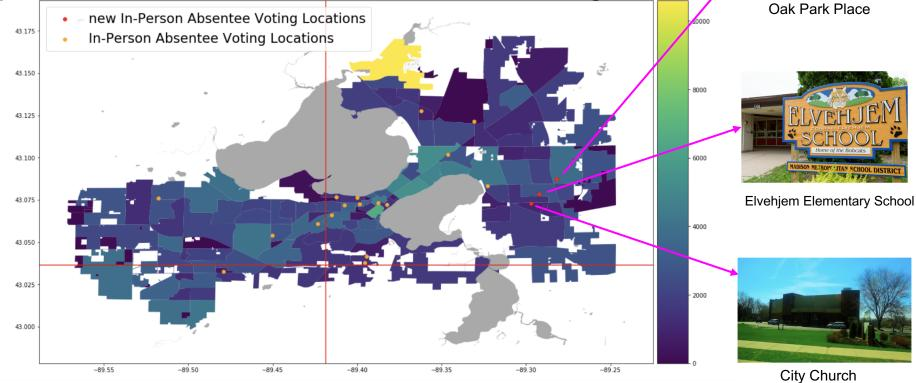


Population Distribution and In-Person Absentee Voting Locations





Population Distribution and In-Person Absentee Voting Locations



Suggestions

□ Add Bethel Lutheran Church as a Polling Place

Keep the same strategies of advertisement and education in University

Add Oak Place Park as In-Person Absentee Voting Location

Thank You!

