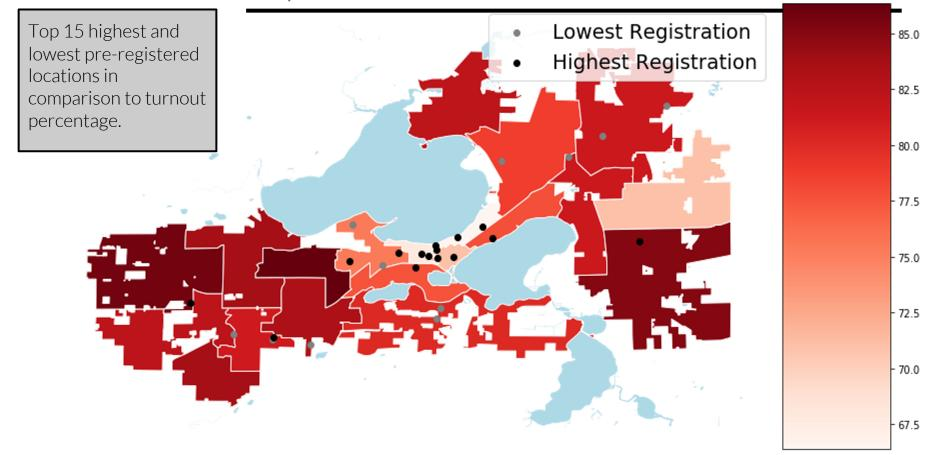
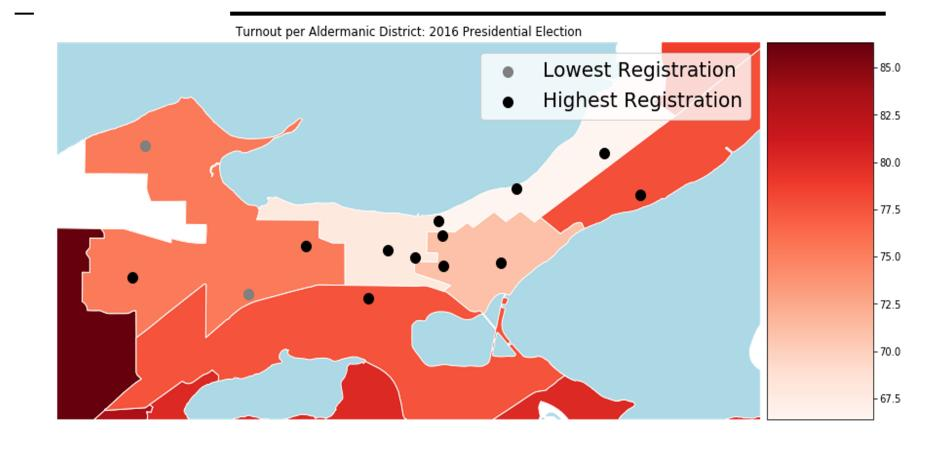
Voter Registration and Turnout

Kristie Bodak, Emma Brostrom, Gunnar Schmitz

Turnout per Aldermanic District: 2016 Presidential Election

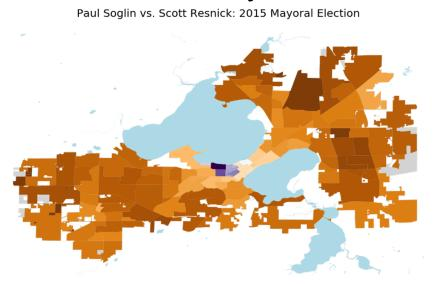




Registered Voters per Aldermanic District w/ Highest and Lowest Turnout Polling Places: 2016 Presidential Election



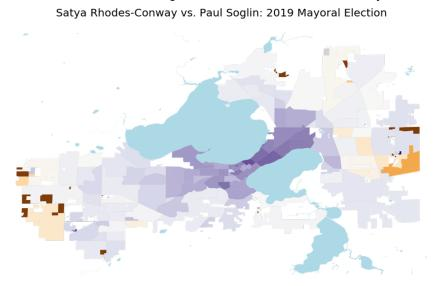
2015 Mayoral Election (Winner - Paul Soglin)



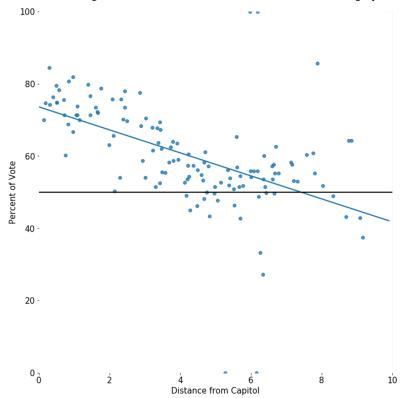
20 -Distance from Capitol

Avg. Paul Soglin Voter = 4.18 miles from Capitol Building

2019 Mayoral Election (Winner - Satya Rhodes-Conway)



Avg. Satya Rhodes-Conway Voter = 3.86 miles from Capitol Building

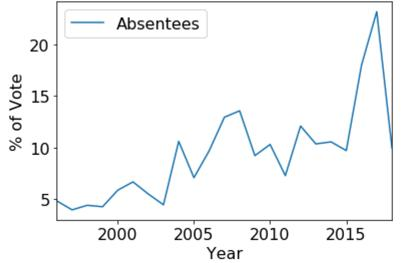


The Rise of Absentee Voting

in absentee presence from

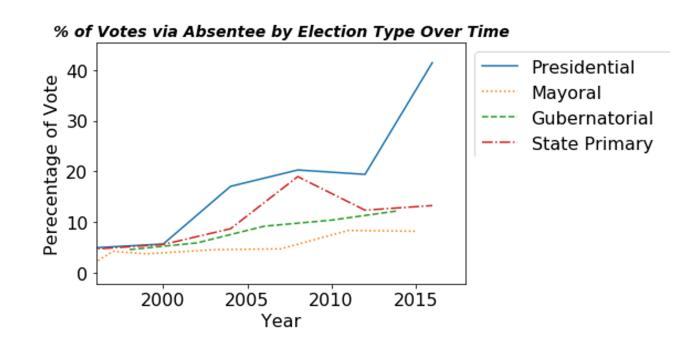
2015 to 2017

12 additional absentee polling places were added in 2016 % of Total Vote Represented by Absentee Ballots Counted Over Time



2016 Presidential Election 41% **Absentee** 100% increase from 2012

The Rise of Absentee Voting



Recommendations

Target voter
turnout as
much as
promoting
registration

Incentivize voting for a younger population

Advertise + provide more access to absentee voting

Questions/Suggestions?